

Nandadeep Eye Hospital was founded in the year 1980. Since then it has grown and became an Institute for training and one of the centers for National and International Fellowship. It has started Fellowship in Clinical Optometry with a single objective of creating the next generation Optometrists.

"We aim to infuse high professional ethics, community orientation and camaraderie in building Optometrists"

"Our Vision is, To become India's leading Ophthalmic Institute in all respects."

"Our Mission is, To provide total eye care with world class quality at affordable fees achieving 100% patient satisfaction while following medical ethics."





Program Module	Stipend	Duration	Discount	
Clinical Internship followed by Post graduate fellowship in Comprehensive Clinical Optometry (30,000+90,000) Rs 1,41,600/-: Rs. 1,21,600/- (Inclusive 18% GST, non refundable)	Rs 7000	12 months +12 months	20,000	
Clinical Internship followed by Post graduate fellowship in Specialty Contact Lens & Anterior segment (30,000+90,000) Rs 1,41,600/-: Rs 1,21,600/- (Inclusive 18% GST, non refundable)	Rs 7000	12 months + 12 months	20,000	
Clinical Internship followed by Post graduate fellowship in Paediatric optometry (30,000+70,000) Rs 1,18,000/-: Rs 98,000/-(Inclusive 18% GST, non refundable)	Rs 5000	12 months + 6 months	20,000	
Clinical Internship followed by Post graduate fellowship in Pediatric optometry, Binocular vision & Vision Therapy (30,000+90,000) Rs 1,41,600/-: Rs. 1,21,600/- (Inclusive 18% GST, non refundable)	Rs 7000	12 months + 12 months	20,000	
Clinical Internship followed by fellowship in Posterior Segment and Diagnostics (30,000+70,000) Rs 1,18,000/-: Rs 98,000/-(Inclusive 18% GST, non refundable)	Rs 5000	12 months + 6 months	20,000	

(Note: Above all fees is inclusive of 18% GST)

LEARNING OBJECTIVES

Patient
Evaluation and
Counselling

Hands on Training

Interpersonal Communication Skills

Professionalism





Comprehensive Fellowship Course Module

Geriatric and pediatric History taking

Retinoscopy and Cycloplegic refraction at various age groups

Advance Ocular Diagnostics

Subjective and Objective refraction

Dry Eye test and workup therapy

OPD Management and counseling

Various workups

Anterior and posterior segment Examination



Independent practice

Eye screening Camps

Specialty Contact Lens & Anterior Segment Course Overview

Case specific history

Refraction procedures in irregular corneas

Differential diagnosis of anterior segment diseases

Hands-on and interpretation of various anterior segment Diagnostics

Clinical **Photography**

Patient Selection

Case based indications

Types of Lenses

Parameter selection

Role of **Diagnostics**

Fitting Philosophy

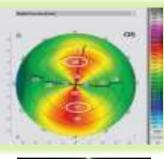
Work-up & **Documentation**

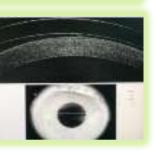
Insertion & Removal

Care & Maintenance Case Based Learning



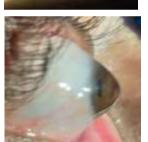


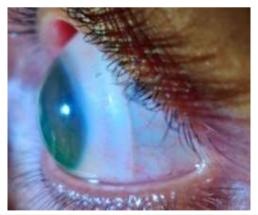














Pediatric Refraction & Evaluation Course Overview

Case specific history taking

Vision assessment in different age groups

Refraction procedures and techniques in pediatric Different cases

Role of cycloplegia in pediatric refraction

Art of prescribing glasses in pediatrics

Ocular motility and squint evaluation

Congenital ocular anomalies

Optometry Work-up and documentation

Case Based Learning





Orthoptics & Advanced Vision Therapy Course Overview





Concept of Binocular Single Vision: grades and assessment Strabismus: types, evaluation and management

Art of prescribing prisms

Amblyopia and management

Software based Vision Therapy & Syntonic


Case Based Learning

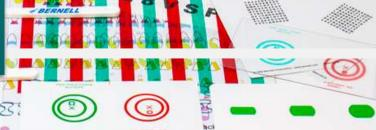
Non Strabismic Binocular Disorders and management

Orthoptic work-up and management

Behavioural and Neurooptometry

K









Posterior segment and Ocular Diagnostics





Case Specific diagnostic protocols

Role of diagnostics for differential diagnosis

Optics and Principle of various Instruments

Fundus and its systemic correlation

Interpretation and Report writing

Fundus Evaluation

Case Based Learning

Low vision

- -History taking
- -Magnification calculation
- -Practical approach for


Low vision management





Fellowship Program Details

Start Date	Anytime of the year	
Duration	Depends upon type of Fellowship programme enrolled	
Eligibility Criteria	Bachelor/Master of Optometry from recognized College/Institute/University , UGC recognized.	
Application Process	Fill the Google Form , click on the link https://forms.gle/mgSXDtqa8MLfyPuL9 or type the URL , application fees Rs 590 (inclusive GST)	
Selection Process	Candidates are selected based on merit and interpersonal skills via online interview session by Nandadeep Faculty Team	
Accommodation & Food Facilities	Shared Accommodation available in apartments (separate for boys &girls)at walking distance from hospital Tiffin delivery services (Veg & Non-veg) available for lunch & dinner; students can prepare own food at rooms	
Accommodation & Food Charges	Accommodation charges approx Rs 3,500/ Rs 5,000/- monthly will vary as per availability Food charges approx Rs 2,000/- monthly	
Requirements	Streak Retinoscope (Heine, Welch Allyn preferable) Full sleeve white apron without any logo Pen torch, Ruler, Pocket Diary	





Scan the QR code for application

नंदादीप वेत्रालय



Sangli

S NO. 1502/8, NANDADEEP EYE HOSPITAL, OPP CIRCUIT HOUSE ROAD MADHAVNAGAR, SANGLI-416416

For more information, reach us at:

लंबाबी प



+91-9511809433

+91-7872503788

+91-920001000

nandadeepoptometry@gmail.com

www.nandadeepeyehospital.org

nandadeepeyehospital.org/optometry-fellowship